# PERPETUAL CREDIT INCOME TRUST

ARSN 626 053 496

# INVESTMENT UPDATE

August 2021

# INVESTMENT OBJECTIVE

To provide investors with monthly income by investing in a diversified pool of credit and fixed income assets.

# **PORTFOLIO SNAPSHOT**

AS AT 31 AUGUST 2021	AMOUNT
ASX unit price	\$1.090
NTA per unit 1	\$1.111

Daily Net Tangible Asset (NTA) is available at www.perpetualincome.com.au All figures are in Australian dollars (AUD), unless otherwise stated. All figures are unaudited and approximate. Past performance is not indicative of future performance. NTA figures are calculated as at the end of day on the last business day of the

# KEY TRUST INFORMATION<sup>2</sup>

### **AS AT 31 AUGUST 2021**

ASX code: PCI

Structure: Listed Investment Trust

Listing date: 14 May 2019

Market capitalisation: \$437 million
Units on issue: 400,536,353
Distributions: Monthly
Management costs: 0.88% p.a.<sup>3</sup>

Manager: Perpetual Investment
Management Limited

Responsible Entity: Perpetual Trust Services

Limited

<sup>2</sup> Perpetual Credit Income Trust ARSN 626 053 496.

<sup>3</sup> Estimate inclusive of net effect of GST.

# INVESTMENT PERFORMANCE 4

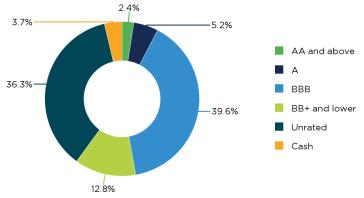
AS AT 31 AUGUST 2021	1 MTH	3 MTHS	6 MTHS	1 YR	3 YRS P.A.	5 YRS P.A.	SINCE INCEP P.A.
PCI Investment portfolio	0.2%	0.9%	2.2%	6.8%	-	-	3.9%
Returns net of operating expenses							
RBA Cash Rate	0.0%	0.0%	0.0%	0.1%	-	-	0.4%
Excess returns	0.2%	0.9%	2.2%	6.8%	-	-	3.5%
Distribution return	0.3%	0.9%	2.0%	3.5%	-	-	3.5%

<sup>4</sup> Investment returns, net of management costs have been calculated on the growth of Net Tangible Assets (NTA) after taking into account all operating expenses (including management costs) and assuming reinvestment of distributions on the ex-date. Distribution return has been calculated based on the PCI investment portfolio return less the growth of NTA. Past performance is not indicative of future performance. Since inception return is from allotment on 8 May 2019. Investment return and index return may not sum to excess return due to rounding.

### **PORTFOLIO SUMMARY**

AS AT 31 AUGUST 2021	AMOUNT
Number of holdings	118
Number of issuers	89
Running yield	3.8%
Portfolio weighted average life	3.8 years
Interest rate duration	2 days

# **RATINGS BREAKDOWN**



Source: Standard & Poor's and Perpetual Asset Management Australia. Data is as at 31 August 2021. All figures are unaudited and approximate.

# DISTRIBUTIONS CPU<sup>5</sup>

The table below shows the distribution in cents per unit for each distribution period in the respective financial year. The annual distribution return is 3.5%. This is in line with the Trust's target return of RBA Cash Rate +3.25% (net of fees) through the economic cycle. This is a target only and may not be achieved.

AS AT 31 AUGUST 2021	JUL	AUG	SEP	ост	NOV	DEC	JAN	FEB	MAR	APR	MAY	JUN	FYTD
FY2020	0.40	0.40	0.39	0.37	0.36	0.37	0.37	0.35	0.33	0.30	0.31	0.30	4.26
FY2021	0.32	0.32	0.30	0.31	0.28	0.30	0.30	0.27	0.30	0.29	0.33	0.32	3.63
FY2022	0.32	0.32	-	-	-	-	-	-	-	-	-	-	0.63

5 Distributions are stated as cents per unit and have been rounded to two decimal places. Detailed distribution announcements are available on the PCI website and are stated in Australian dollars rather than cents per unit. Distribution return has been calculated based on the PCI investment portfolio return less the growth of NTA. Past performance is not indicative of future performance.

# TOTAL UNITHOLDER RETURN

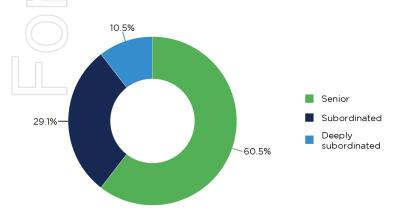
AS AT 31 AUGUST 2021	1 MTH	3 MTHS	6 MTHS	1 YR	3 YRS P.A.	5 YRS P.A	SINCE INCEP P.A.
Total unitholder return	-0.2%	6.3%	6.5%	13.4%	-	-	2.8%
RBA Cash Rate	0.0%	0.0%	0.0%	0.1%	-	-	0.4%
Excess returns	-0.2%	6.2%	6.4%	13.4%	-	-	2.4%
Distribution return	0.3%	0.9%	2.1%	3.9%	-	-	3.2%

<sup>&</sup>lt;sup>6</sup> Total unitholder return - ASX unit price performance with reinvestment of distributions has been calculated on the growth of the ASX unit price and assumes reinvestment of distributions on the ex-date. Distribution return has been calculated based on the total unitholder return less the growth in the ASX unit price over the period. Past performance is not indicative of future performance. Since inception return is from listing on 14 May 2019, initial price used is the subscription price of \$1.10. Unitholder return and index return may not sum to excess return due to rounding.

## NTA PER UNIT VS ASX UNIT PRICE PERFORMANCE

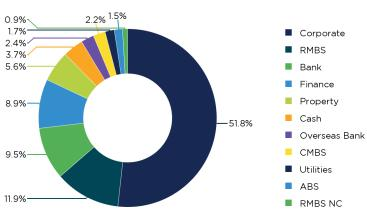


## SENIORITY BREAKDOWN



# Source: Bloomberg and Perpetual Asset Management Australia. Data is as at 31 August 2021. All figures are unaudited and approximate.

## SECTOR ALLOCATION



Source: Bloomberg and Perpetual Asset Management Australia. Data is as at 31 August 2021. All figures are unaudited and approximate.

#### TRUST COMMENTARY

#### PORTFOLIO UPDATE

The Trust's portfolio returned 0.2% in August, outperforming the Reserve Bank of Australia (RBA) Cash Rate (benchmark). Over the 12 months to 31 August 2021, the portfolio has returned 6.8%, outperforming the benchmark by 6.8%.

Income return was the most significant contributor of performance during August. The Trust's income was predominantly generated by coupon payments and interest income from portfolio exposure to non-financial corporate bonds and residential mortgage-backed securities (RMBS). Non-bank financials, domestic banks and property also contributed to income return. The portfolio's running yield was 3.8% at month end.

Credit spread dynamics were mixed for performance. The Trust's allocation to non-financial corporate and utilities spreads contributed to performance during the month while non-bank financials and securitised sectors detracted slightly from credit spread return. Credit volatility remains subdued with strong economic growth expectations, supportive monetary policy conditions and low yields contributing to the stability in credit spreads. Reporting season results were mixed for credit markets. While corporate earnings were strong, there was increased uncertainty with regards to forward guidance as a result of the spread of the COVID-19 delta variant and the impact of ongoing lockdowns in Australia.

Key changes to the portfolio are detailed below.

The Trust was active in primary and secondary markets during August. Corporate and financial issuance was elevated in August, in line with seasonal trends following reporting season. However, aggregate issuance volume to date for 2021 remains below trend relative to the long-term average and is on track to be significantly below 2020 volumes. The Manager was able to add value by taking profits on a number of new deals that tightened shortly after issue.

The Trust's allocations across credit ratings and sectors were maintained over the month. The Trust moved down the capital structure slightly, selectively increasing exposure to subordinated debt positions. Subordinated debt can offer a yield premium relative to senior debt but has lower priority of repayment in the case of bankruptcy or liquidation. The Manager believes that subordinated domestic bank debt currently offers attractive value relative to senior bank debt. During the month, the Manager elected to take part in the new subordinated deal from Commonwealth Bank.

Late in August, the Trust took part in the new deal from Pacific National Finance. Pacific National Finance came to market for \$400M following the release of their earnings. The deal was met with demand more than twice the deal size and priced 10 basis points tighter than initial guidance.

The Manager believes that the outlook for credit remains strong and that the portfolio is well positioned to capitalise. The Trust is near fully invested across multiple sectors with exposure to the breadth of the capital structure and credit rating spectrum. The Trust remains weighted towards corporate credit in the BBB, high yield and non-rated spaces where the Manager believes there are quality issuers offering healthy yields. In a persistent low yield environment with credit spreads at very tight levels, active management based on rigorous research and due diligence is, in the Manager's view, essential. The Manager will continue to look for relative value opportunities and with the aim of identifying quality issuers offering a competitive running yield.

#### **HOW WE INVEST**

The Manager employs a robust, active and risk aware investment process to invest across the broad credit and fixed income universe. It aims to find the most attractive credit investment opportunities on a risk-adjusted basis at any point in time. The investment strategy is outlined in more detail below.

Diversification - the Trust is actively managed and through its flexible investment strategy diversification can be achieved across asset type, credit quality, maturity, country and issuer. The allocation to high yield assets (sub-investment grade and unrated assets) provides the opportunity to generate higher returns for the portfolio while complementing the allocation to investment grade assets. The Manager typically focuses on assets at the top of the capital structure such as senior or subordinated debt as these assets are higher in the order of priority for payment in the event the issuer of the asset is liquidated.

Australian focused credit LIT - while the Trust has the flexibility to invest globally, the preference generally is to focus on Australian issuers which can be listed or unlisted and denominated in AUD or foreign currencies. The Manager believes its local presence and ability to meet borrowers and their management team provides an advantage in assessing opportunities and managing credit risk for the portfolio.

Income - the Trust's income is primarily generated by coupon payments from corporate bonds and asset backed securities, and interest income from investment in loans. Importantly, there is reliability in the receipt of these payments from borrowers as there is an obligation to pay unlike dividend payments from listed companies which are at the discretion of the Board. Therefore, predictability of coupon payments is typically high. The Trust's income also contributes to the running yield which is the expected return (based on net tangible assets) of the portfolio assuming assets are held to maturity. The Trust achieves its running yield by investing in a diverse mix of assets across issuers, sectors and asset types.

Investment performance - this is generally determined by the Manager's selection of assets for the portfolio and the movement of credit spreads. Credit spreads refer to the compensation or return provided for accepting credit risk, which is the risk that a borrower or counterparty does not meet its principal and/or interest payment obligations as they fall due. When credit spreads tighten, this indicates improving market conditions and/or a more positive view on the risk profile of borrowers. This means the value of an existing asset in the portfolio will increase. Conversely, when credit spreads widen, the value of the asset in the portfolio will decrease. This is usually the result of uncertain economic conditions or where the perceived creditworthiness of the borrower has deteriorated.

Valuation of assets - the assets in the portfolio are typically bonds and floating rate notes which are tradeable with daily pricing and liquidity. Where external pricing is not available, loan valuations are considered by the Perpetual Loan Valuation Committee (LVC) and valued at fair value. This means if there is a market price dislocation, as we observed in 2020 with the pandemic, or a risk of impairment on a credit, the fair value changes.

Critical to the Manager's investment process is having regular access to information to enable credit risk to be monitored on an ongoing basis. This allows the assessment of the loans to be current and timely. The full value of the portfolio's assets is reflected in the Trust's estimated Net Tangible Asset (NTA) released to the ASX daily.

#### **INVESTMENT OBJECTIVE**

To provide investors with monthly income by investing in a diversified pool of credit and fixed income assets

#### **TARGET RETURN**

The Trust has a target total return of RBA Cash Rate plus 3.25% p.a. (net of fees) through the economic cycle. This is a target only and may not be achieved.

#### **INVESTMENT STRATEGY**

The Perpetual Credit Income Trust (PCI) (the "Trust") will hold a diversified and actively managed portfolio of credit and fixed income assets.

The Trust will typically hold 50 to 100 assets.

30% - 100%	Investment grade assets
0% - 70%	Unrated or sub-investment grade assets
70% - 100%	Assets denominated in AUD
0% - 30%	Assets denominated in foreign currencies (which are typically hedged back to AUD)

The Trust will diversify exposure and will have maximum exposure limits to issuers.

Perpetual Loan Fund

Typical investments will include corporate bonds, floating rate notes, securitised assets and private debt (for example, corporate loans). Exposure to corporate loans may be gained indirectly through the Perpetual Loan Fund.

#### **ABOUT THE MANAGER**

The Trust is managed by Perpetual Investment Management Limited. The Manager has one of the most experienced, proven and stable credit and fixed income teams in the Australian fixed income market. The Manager and the Responsible Entity are wholly owned subsidiaries of Perpetual Limited.

# PORTFOLIO MANAGERS Michael Korber



Managing Director, Credit & Fixed Income

## Portfolio Manager: Perpetual Credit Income Trust Perpetual Pure Credit Alpha

Michael has over 37 years' experience, having been involved in credit markets since their development in Australia during the 1990's. Unlike many other fixed income portfolio managers in this market, Michael has a background in lending and banking, understanding credit risk in a fundamental way.

#### **Anne Moal**



Head of Corporate High Yield

## Portfolio Manager: Perpetual Loan Fund

Anne is an experienced credit markets specialist, having worked for 22 years in credit and fixed income markets in research, origination and trading roles. Anne joined the Credit and Fixed Income Team at Perpetual Asset Management Australia in 2014. Anne is the portfolio manager of the Perpetual Loan Fund with a focus on higher yielding income opportunities.

#### PERPETUAL KEY CONTACTS

#### **INVESTOR RELATIONS**

0% - 70%

Karen Davis P: 02 9229 9114 E: karen.davis@perpetual.com.au

Tony Harte Regional Manager P: 0407 708 109

E: tony.harte@perpetual.com.au

#### NSW

Mark Williams Key Account Manager P: 0405 385 960 E: mark.williams@perpetual.com.au

#### WA

Tim McCallum
Regional Manager
P: 0411 209 403
E: tim.mccallum@perpetual.com.au

## VIC/SA/NT/TAS

Daniel Moore Regional Manager P: 0400 032 819 E: daniel.moore@perpetual.com.au

QLD

This monthly report has been prepared by Perpetual Investment Management Limited ABN 18 000 866 535, AFSL 234426 (PIML). It is issued and authorised for release on 21 September 2021 by Perpetual Trust Services Limited ABN 48 000 142 049, AFSL 236648 (PTSL). PTSL is the responsible entity and issuer of the Perpetual Credit Income Trust ARSN 626 053 496 (Trust). PTSL has appointed PIML to act as the manager of the Trust. This monthly report is general information only and is not intended to provide you with financial advice or take into account your objectives, financial situation or needs. You should consider, with a financial adviser, whether the information is suitable for your circumstances. To the extent permitted by law, no liability is accepted for any loss or damage as a result of any reliance on this information. Past performance is not indicative of future performance. This information is believed to be accurate at the time of compilation and is provided in good faith. This report may contain information contributed by third parties. PIML and PTSL do not warrant the accuracy or completeness of any information contributed by a third party. Any views expressed in this monthly report are opinions of the author at the time of writing and do no constitute a recommendation to act.

Before making any investment decisions you should consider the Product Disclosure Statement (PDS) for the Trust issued by PTSL and the Trust's other periodic and continuous disclosure announcements lodged with the Australian Securities Exchange (ASX), which are available at www.perpetualincome.com.au or can be obtained by calling 1300 778 468 (within Australia) or +61(2) 9299 9621 (from overseas).

No company in the Perpetual Group (Perpetual Group means Perpetual Limited ABN 86 000 431 827 and its subsidiaries) guarantees the performance of the Trust or the return of an investor's capital. This information does not constitute an offer, invitation, solicitation or recommendation with respect to the purchase or sale of the Trust's units.

This report may contain information obtained from third parties, including ratings from credit ratings agencies such as Standard & Poor's. Reproduction and distribution of third party content in any form is prohibited except with the prior written permission of the related third party. Third party content providers do not guarantee the accuracy, completeness, timeliness or availability of any information, including ratings, and are not responsible for any errors or omissions (negligent or otherwise), regardless of the cause, or for the results obtained from the use of such content. THIRD PARTY CONTENT PROVIDERS GIVE NO EXPRESS OR IMPLIED WARRANTIES, INCLUDING, BUT NOT LIMITED TO, ANY WARRANTIES OF MERCHANTABILITY OR FITNESS FOR A PARTICULAR PURPOSE OR USE. THIRD PARTY CONTENT PROVIDERS SHALL NOT BE LIABLE FOR ANY DIRECT, INCIDENTAL, EXEMPLARY, COMPENSATORY, PUNITIVE, SPECIAL OR CONSEQUENTIAL DAMAGES, COSTS, EXPENSES, LEGAL FEES, OR LOSSES (INCLUDING LOST INCOME OR PROFITS AND OPPORTUNITY COSTS OR LOSSES CAUSED BY NEGLIGENCE) IN CONNECTION WITH ANY USE OF THEIR CONTENT, INCLUDING RATINGS. Credit ratings are statements of opinions and are not statements of fact or recommendations to purchase, hold or sell securities. They do not address the suitability of securities or the suitability of securities for investment purposes, and should not be relied on as investment advice.

#### **CONTACT DETAILS**

Phone: 1300 778 468 within Australia, or +61(2) 9299 9621 outside Australia Email: perpetual@automicgroup.com.au www.perpetualincome.com.au

